

## 14" x 12 5/16" Carbon Steel Heavy Duty Hinges

Model Number: 2250 LH

Maximum Door Weight: 25,000 LBSMaximum Radial Load: 14,000 LBS

> Approx Width: 12 5/16"

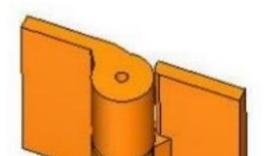
> Height: 14"

Leaf Thickness: 1 1/4"

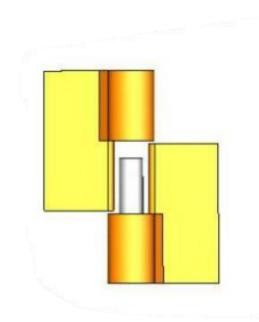
Weight: 105 LBSMount: Weld On

> Material Type: Carbon Steel

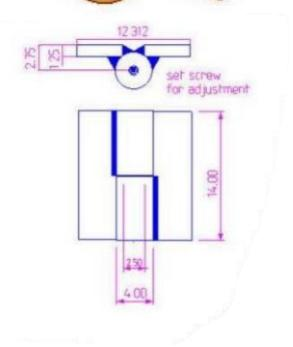
> Finish: Primer



Price: £ 2511









## **Kiesler Machine Inc**

## **Contact Info:**

info@kieslermachine.uk

Smoother Than The Rest Guaranteed!

Data Provided For Reference Only.